

Canada

Canadian Sunflower Seed

The taste of sunlight



In late summer on the Canadian prairies, you'll often find vast carpets of gold stretching to the horizon. They're not wheatfields, though — they're whole galaxies of sunflowers, their faces turned to the blue western sky. When harvested, they serve a broad range of purposes in the confectionery and baking sectors, and in the birdseed and animal feed industries.

Canada is the world's thirteenth-largest exporter and twenty-fifth largest grower of sunflower seeds, producing both confectionery and oilseed varieties. We're highly competitive in the international market and ship more than half of our production abroad, over 80 percent of which goes to the United States.





Canada grows most of its sunflowers in the clean, fertile soils of our southern prairies. The seeds are very nutritious and their oil is rich in polyunsaturated fatty acids, making them easily digestible. Their protein content is very high and they contain almost every vitamin except vitamin C, as well as essential minerals such as magnesium, iron, copper and zinc. This makes the roasted confectionery varieties, either shelled or unshelled, an ideal snack for health-conscious consumers. We sell these treats into export markets including the U.S., Germany, Holland, Japan, Mexico and South America and the Middle East.

Birds feel the same way about sunflower seeds that people do — they're a favourite treat, and a bird feeder containing oil sunflower seeds will soon be thronged with visitors. Canadian oil sunflower seeds go mainly to the North American birdseed industry, in both bulk shipments and in cleaned and bagged products, and they're also used to produce ingredients for animal feed.

Adaptability and innovation



Sunflowers are highly adaptable because their deep tap roots enable them to withstand both very dry and very wet conditions. They can also be harvested, without reduction in quality, even after an early snowfall.



Still, there's always room for improvement, and our current research is focused on developing dwarf, short-season varieties that are suited to the cooler climates of northern Canada. We're also working on higher-yield hybrid varieties, advanced crop management techniques, and improved processing approaches.

Taste the Canadian difference




Canadian sunflower seeds are an excellent choice for both the confectionery industry and the feed industry. For further information on Canada's sunflower seeds, please visit:


Government websites

- Agriculture and Agri-Food Canada—Special Crops Section www5.agr.gc.ca/eng/?id=1174420265572
- Agri-Food Trade Service www.ats-sea.agr.gc.ca


Industry websites

- Canadian Special Crops Association www.specialcrops.mb.ca
- National Sunflower Association of Canada Inc.
 www.canadasunflower.com













Canadian Sunflower Seed

Trade Statistics

The following tables represent Canada's total trade in a given export commodity based on Statistics Canada data. The product categories represent HS code groupings and have not been modified. In most cases, statistics have been presented at the 6 or 8 digit level. Statistics are presented in Canadian dollars and are complete through year end 2010.

Canada's Exports to All Countries (HS Code 120600)

Product (\$CAD)	2007	2008	2009	2010	Growth 2007-2010
Sunflower seeds, whether or not broken	73,884,132	80,850,681	65,157,824	33,128,115	-55.2%
Product (Quantity, KGM)	2007	2008	2009	2010	Growth 2007-2010
Sunflower seeds, whether or not broken	142,440,524	97,486,787	70,731,578	45,469,389	-68.1%

Canada's Monthly Exports to All Countries (HS Code 120600, Value \$CAD)

Month	2007	2008	2009	2010
Jan	5,108,836	6,653,249	7,546,057	3,900,158
Feb	6,390,411	7,483,075	8,177,980	2,873,224
Mar	7,685,771	6,514,898	7,610,954	3,447,280
Apr	7,934,488	5,865,731	8,894,785	2,531,498
May	6,157,915	5,454,391	5,871,423	3,199,776
Jun	6,365,944	6,744,171	5,658,721	2,269,314
Jul	7,140,875	5,298,792	4,737,656	1,952,794
Aug	5,420,935	4,461,614	3,118,143	2,344,973
Sep	2,579,337	3,067,933	2,127,440	1,989,940
Oct	5,756,094	7,845,035	2,354,099	1,872,028
Nov	6,910,633	9,790,723	5,348,464	3,103,288
Dec	6,432,893	11,671,069	3,712,102	3,643,842
TOTAL		80,850,681		33,128,115

Canada's Exports to All Countries by Province (HS Code 120600, Value \$CAD)

Province	2007	2008	2009	2010
Alberta	328,746	178,188	53,707	28,326
British Columbia	78,141	25,000	107,684	63,141
Manitoba	70,789,065	72,635,952	61,178,883	32,246,309
New Brunswick	2,756	65,905	143,598	141,437
Nova Scotia	0	22,825	32,161	19,778
Ontario	560,568	1,501,205	478,453	119,136
Prince Edward Island	0	29,993	22,438	0
Québec	697,251	5,175,082	2,302,126	285,503
Saskatchewan	1,427,605	1,216,531	838,774	224,485

Canada's Top 10 Sunflower Seed Markets (HS Code 120600, Value \$CAD)

Country	2007	2008	2009	2010	Growth 2007-2010
TOTAL:	73,884,132	80,850,681	65,157,824	33,128,115	-55.2%
United States	51,079,969	48,854,347	38,689,010	18,478,777	-63.8%
United Arab Emirates	12,793,220	20,106,230	15,289,544	5,231,695	-59.1%
Egypt	736,200	281,520	20,790	1,194,414	62.2%
Mexico	1,270,146	1,098,834	1,591,401	1,141,239	-10.1%
Syria	1,582,129	1,051,732	2,082,722	763,804	-51.7%
Iraq	0	169,500	112,106	566,041	-
Costa Rica	425,735	702,324	601,409	489,255	14.9%
Japan	82,092	521,113	694,734	438,347	434.0%
Lebanon	374,902	601,434	315,509	433,163	15.5%
Turkey	458,312	398,845	339,447	394,715	-13.9%



